Spring 2017 (1st Round)
Notification for Newly Admitted
International Students
(Undergraduate)



[1] Process for Enrollment	2
[2] Issuance of Certificate of Admission	3
 [3] Things to do after Enrollment	5
[4] Orientation and Course registration	7
[5] Important Notice	7
► Attachments	
- Attachment 1. Personal Information Usage Agreement	8
- Attachment 2. Certificate of Admission form	
- Attachment 3. How to fill in Certificate of Admission	11
- Attachment 4. Tuberculosis medical report	12
- Attachment 5. How to register Kingo ID	13
- Attachment 6. Transportation	15

1. Process for Enrollment

STEP 1	Issue of Acceptance Certificate	 Acceptance Certificate can be issued at SKKU admission website by putting name, application number, birthday X Checking Application number: Login to www.uwayapply.com
STEP 2	Print out Tution Bill & Enrollment	 Print out Tuition Bill It is available from Jan 3, 2017(Tue.) 14:00 at SKKU admission website. Payment amount Amount that is indicated in tuition bill ※ Check your scholarship at tuition bill ※ Check your scholarship at tuition bill Payment period January 4, 2017(Wed) ~ January 11, 2017(Wed) ※ Available payment time 10:00 ~ 16:00 Payment place By visiting(Wooribank in Korea) or internet banking ※ Bank Information for overseas transfe
STEP 3	Applying Certificate of Admission	■ Target group : All newly admitted international students (Regardless of visa) ■ Application period January 4, 2017(Wed) ~ January 13, 2017(Fri) ※ Available time 09:30 ~ 11:30, 13:30 ~ 16:30 ※ Please refer to p.3~4 for details
STEP 4	Things to do after enrollment	■ please refer to p.5~6

2. Issuance of Certificate of Admission

Certificate of Admission is issued when SKKU reports newly admitted international students to the Ministry of Justice as SKKU students. All newly admitted international students must be issued a Certificate of Admission. Certificate of Admission can be used as a proof document for students' acceptance to SKKU and students may apply for visa and change their visa type with this document.

- Target Group : All newly admitted international students
- Issuance period : January 4, 2017(Wed) ~ January 13, 2017(Fri), 09:30 ~ 11:30, 13:30 ~ 16:30
- Application method
 - Who can apply: International Students who reside in Korea (Submission by substitutes is allowed)
 - **Visiting OISS**
- Where to submit : Humanities and Social Sciences Campus (Seoul)
 - 25-2, Sungkyunkwan-Ro, Jongno-Gu, Seoul, Korea
 90212, 2nd floor of International Building, Sungkyunkwan University
- Student can receive a Certificate of Admission right after submission
- Who can apply
 - ① Only for the case that applicants reside overseas and have no substitutes in Korea
 - 2 F4, F5 visa holders who only need to apply for the Certificate of Admission
- How to Submit
 - ① Scan all documents with jpg or pdf files
- Mocument Title needs to be like following: Candidate No._Name_Name
 of document
 - ex) C00000001_John Smith_Health Insurance
- Applying through E-mail
- 2 Email to the visa@skku.edu
 - Email Title needs to be like following: [Undergraduate] Candidate No._Name ex) [Undergraduate] C00000001_John Smith
- ③ Please write the address(In English), zip code, phone number and name of addressee where you will receive the certificate
- 주의사항
 - ① Certificate of Admission will be sent from 2017.1.23.(Mon)
 - 2 Documents would not be accepted if student do not abide by submission rules
 - 3 Confirmation email will be sent after submission is made

■ Required documents

No.	Douments	Matters That Require Attention
1	Personal Information Usage Agreement	Refer to p.8
2	Application form for the Certificate of Admission	Choose from either Korean-English / Korean-Chinese
3	[Optional] Color Copy of Alien Registration Card (front/back)	 Alien Registration Card Holder only Black and White not accepted Write down application number, major, name at the right bottom
4	Color Copy of Passport-personal Information Page	 Only if you have korean visa Write down application number, major, name at the right bottom
5	[Optional] Color Copy of Passport-visa Page	 Only if you have korean visa only Color copy Write down application number, major, name at the right bottom
6	Copy of Health Insurance Registration Certificate	 Choose from either Korean National Health Insurance: confirmation of acquire qualification and first page of certificate of insurance Accident Insurance of a Korean insurance company for foreigners. (valid period: at least 1 year from 2017.3.1.) Do not submit certificate of life insurance and cancer insurance Write down application number, major, name at the right bottom
7	[Optional] Registration Confirmation Document	 Only for E-mail submissions Choose from either remittance receipt or Receipt of Tuition Fee with Woori Bank stamp Write down application number, major, name at the right bottom

^{*} When you submit documents by visiting the office, please prepare documents in order written in above.

■ Notice

- 1. All documents must be in A4 size.
- 2. Certificate of Admission will only be issued once the enrollment (tuition payment) has been completed and required documents for the certificate have been submitted.
- 3. Mail-in application is not acceptable in any case and Certificate of Admission will not be issued.
- 4. Chinese-Korean applicants with Taiwanese nationality who do not own a passport must be issued a passport at a nearby district office and should submit a passport copy.
- 5. Those who are issuing their visa in Korean embassy should proceed quickly before causing a delay on admission schedule.
- 6. SKKU issues the 'Certificate of Admission' only and does not have detailed information related to visa application. Please inquire documents/procedure for visa application at Korean Embassy at your residence.



■ Contact Information for inquiry

Office of International Student Services

- 25-2, Sungkyunkwan-Ro, Jongno-Gu, Seoul, Korea, 90212, International BD(2F), Sungkyunkwan University
- **3** 02-760-0024~5
- ⊠ intlhss@skku.edu
- OISS Homepage: http://oiss.skku.edu
- Facebook: https://www.facebook.com/skkuintlstudents
- X Inquiries through email are preferred. We will reply you promptly.
- * Please indicate name and application number in email when you make an inquiry.

3. Things to do after enrollment

Applying for Visa(D-2-2)

■ Conditions for application : Students can apply when they meet one of the conditions below

- ① Students enrolled in degree program course after same school's language course
 (Ex: Sungkyun Language Institute → Sungkyunkwan University)
- ② Over TOPIK Level 2
- 3 Staying in Korea more than 1 year and 6 months

Change of Visa for D-4 visa holders

■ Required documents

Application form, Passport, Alien Registration Card, Photo(1 Copy), Fee, Certificate of Admission, Language Institute transcript(including attendance, curriculum), Tuberculosis medical report(only for students from 18 countries at p.9)

■ Notice

- ① Apply in 15 days after the completion of Language course
- ② Students can leave Korea after changing of visa and getting D-2 visa (If leaving Korea before getting D-2 visa, applying for D-2 visa will be void)

■ Who can apply

- $\ensuremath{\textcircled{1}}$ Applicants who reside overseas and do not have Korean visa
- ② Student who stayed in Korea, but returned to his/her home country and plan on returning to Korea in August
- X Chinese students do not have to apply for visa issuance certification number.

Applying for D-2 Visa

■ Required documents

- ① Required documents: Certificate of Admission, Passport
- ② Other documents: Required documents may differ depending on the place of application. Please inquire the Korean embassy in your residence

■ How to apply

Visit the Korean embassy in your residence

■ How to Register Kingo ID

Students can use SKKU's internet service(Kingo portal, GLS) after registering Kingo ID. When you register, you can have school email address (*ex. ID@skku.edu*) and receive school's notice through email. All school notice will be sent to this school email address before beginning of semester.

- Registration Period: After tuition payment
 - *Rregistered before tuition payment is deleted on January 1st, 2017 (Mon).
- How to register: p.13~14

Applying for Dormitory

■ Who can apply?

2017 Spring semester's newly admitted students who want to live in the dormitory

Application Schedule

Please refer to further notice on the university website and email notification

- Myung Ryun Haksa(Seoul) 02-766-2103, 2183
 Bong Ryong Haksa(Suwon) 031-290-5181~2
- * Students can check dorm facilities at dorm website.
- * We strongly recommends freshman to live in dorm for safe school life.

4. Orientation and Course Registration

Orientation

- DATE: mid February of 2017 (Details will be noticed at the end of January)
- * Students can get information about class registration, academic policy, and information of living in Korea at the orientation
- * Mandatory to attend, disadvantages may cause if students do not attend.

■ Course Registration

- DATE: mid February of 2017 (Details will be noticed at the end of January)
- * Detailed information will be distributed during the orientation.
- * Mandatory to attend, disadvantages may cause if students do not attend or make course registration by him/herself without a proper guidance.

5. Important notice

- 1. Admission of students who do not enroll during the Enrollment Period will be canceled.
- 2. When offered admission to more than one university including SKKU in the same semester(including teacher's college, industrial university, community college), one should enroll in only one university. (Enrollment Deposit Payment included)
- 3. Accepted students (including those from the additional admission) cannot apply for Regular Admission and Additional Admission regardless of whether they have enrolled or not.
- 4. The acceptance and the admission of students who violated any rules regarding the enrollment and the application will be canceled.
- 5. The acceptance and the admission of students who forged or falsified the submitting documents, put false information on the application form and other documents, and cheated in many other forms will be canceled.
- Students who got accepted to SKKU as student 'expected to graduate' must submit the graduation certificate and transcript of all high school years until FEB 24, 2017(Fri) 17:00(with additional Apostille)
 - * The documents that are not issued in Korean highschool must be checked by the consuls.
- 7. Every notice will be informed by email addresses or school email address after registering KINGO ID or phone numbers students wrote on the application form for Certificate of Admission. The change of email addresses and phone numbers should be notified to Office of International Students Services. If a student does not notify, one might not be informed of important notices from the university and it might cause the student's disadvantages.

개인정보 수집 · 이용 동의서

Personal Information Collection · Use Consent Form

목적 Purpose	▶ 출입국관리법 제18조의4 및 동법 시행령 제24조의8 및 「외국인유학생 사증발급 및 체류관리 지침」에 따른 외국인 유학생 체류관리 Management of International Students' Stay according to 「Visa issuance and management of stay of international students」from Immigration Control Law Article 18-4 and Enforcement Ordinance Article 24-8 from the same law
수집항목 Collected Information	▶ 필수적 정보 : 개인 식별정보 Necessary Information : Personally Identifiable Information - 사진, 성명, 생년월일, 국적, 주소 및 거주지, 이메일 주소, 전화번호, 휴대폰 번호 등 「표준입학허가서 발급신청서」 상의 모든 정보 Photo, Name, Date of Birth, Nationality, Address and Residence, Email Address, Phone number, Cell phone number and etc. Every Information on 「Application form for Certificate of Admission」
보유이용기간 Retention Period	▶ 위 개인정보는 수집·이용에 관한 동의일로부터 10년 동안 위 목적을 위해 보유·이용됩니다. Personal Information as above will be retained and used from the date of agreement on the collection and use for 10 years.
동의를 거부할 권리 및 동의를 거부할 경우의 불이익 Right to refuse the consent and disadvantages in case of refusal	▶ 위 개인정보 중 필수적 정보의 수집·이용에 관한 동의는 외국인유학생 표준입학허가서 발급 및 재학 중 체류 관리를 위하여 필수적이므로, 위 사항에 동의하셔야만 표준입학허가서 발급이 가능합니다. Consent on the collection and use of the necessary information from personal information above is essential for the issuance of Certificate of Admission and management of the student's stay during studying period. The Certificate of Admission will only be issued with the consent.
수집·이용 동의 여부 Consent on the collection and use	▶ 위와 같이 본인의 개인정보를 수집·이용하는 것에 동의합니다. I consent to the collection and use of my personal information as above. - 필수적 정보Necessary Information (동의함Consent □ 동의하지 않음Do not consent □)

본인은 상기내용을 확인 및 이해하였으며 위와 같이 개인정보의 수집 및 이용에 동의합니다. I confirm that I thoroughly understood the content of this form and consent to the collection, use of my personal information as above.

2016 . . .

성명 : Name and Signature 서명 또는 (인)

성균관대학교 총장 귀하

학부 표준입학허가서 발급신청서

Certificate of Admission Application Form for Undergraduate Students

※ p.11의 작성요령을 참고하여 작성 Please refer to the Guidance file before filling in the blanks below.

A. 개인정보	본 Pers	onal Details							
성 명	한글	Korean							
Name	영문	- English							
		외국인등록번호 en Registration No.							사 진 (컬러)
국 적 Nationality		□ 한국계			화교 Chinese-Korean ᅨ 중국인 Korean-Chinese ᅨ 러시아인 Korean-Russian			Color Photo	
여권번호 (Passpo	rt No.				성 별 Gender			
전화번호 Phone Nun									
이메일 E-r	mail		1)				2)		
		가족	성명 Name				본인과의 Relations	- "	
비상연락치 Emergency	4	Family	휴대폰 번호 Mobile No.				집 전화 Home Tel		
Contact		0 \$1.01	유학원 명칭				전화번		
Information		유학원 Agency(if any)	Company Name 담당자 성명				Tel. No 이메일		
			Person in Charge				E-ma	1	
B. 입학정보	<u> Deta</u>	iled Admission In	formation			1111-1-			
학위과정 Degree			OF AF BACHEIOT S DEGREE			l번호 didate N	No.		
입학유형	Туре о	f Admission	신입학 New st	udent					
			☐ Humanities		☐ Film, T\			□ Soft	
 전 공 Ma	aior		☐ Social Scien☐ Business Ad		☐ Fashion☐ Theatre	_	1		ineering hitecture
	.5		☐ Global Busi		☐ Natual		S		bal Biomedical Engieering
			☐ Global Eco	nomics	☐ Electron	ic & Ele	ectrical Eng.	☐ Spo	ort Science
C. 학비조달	날 계획	Source of Fund	ing						
□ 대한민	□ 본인부담 Self-funding □ 대한민국 정부초청 Korea Government Scholarship Program (KGSP) □ 해외정부파견 Scholarship from Government of Applicant's Home Country								
		내용이 사실임을 uest that you issu						ᆜ청합∟	니다 .
신청서 제출일 Submission Date 201									
지원자 서명 <i>(자필기재)</i>							(자필기재)		
신청서 대	리제출	자 대리인 연	락처			합격기	자와의 관계	Relatio	nship to Applicant

학부 표준입학허가서 발급신청서 学部(本科)生标准入学许可书发行申请书

※ p.11의 작성요령을 참고하여 작성 填写下列空格时, 请务必阅读注意事项后再填写。

A. 개인정보	个人信息						
성 명	한글 韩文						
姓名	영문 英文						
	으로 외국인등록번호 리사장크므까	5					 사 진(컬러)
出生日期或外国	国人豆求亏的			□ 한 -	 국계 경		彩色照片
국 적 国籍						』 臺灣華僑	
여권번호 护則	照号码				道 :别	□ 남(男) □ 여(女)	
휴대폰번호 手机号码							
이메일 E-mai	I	1)			2	2)	
	가족	성 명 姓 名				본인과의 관계 与本人的关系	
	家人	휴대폰 번호				집 전화 번호	
비상연락처 紧急联络处		手机号码유학원 명칭				<u>电话号码</u> 전화번호	
	유학원 留学中介机构	中介机构名称 담당자 성명				<u>电话号码</u> 이메일	
		负责老师				E-mail	
B. 입학정보 i	羊细信息 ————————————————————————————————————						
학위과정 学(<u>T</u>	학사 学士		수험번.	호 考된	<u> </u>	
입학유형 入축	学类别	신입학 新生					
		□ 인문과학계열	□ 영	상학		□ 소	·프트웨어학
		□ 사회과학계열	□ 의	상학		□ 공	학계열
전 공 合格#	<u>≨</u> ₩	□ 경영학	□ 연:	기예술학		□ 건	·축학(5년)
		□ 글로벌경제학		연과학계임			·로벌바이오메디컬엔지니어링
		□ 글로벌경영학		자전기·컴·	퓨터공학	학계열 🗆 스	·포츠과학
C. 학비조달	계획 经费来源						
□ 본인부담	自费						
□ 대한민국	정부초청 韩国政府	F奖学金 (KGSP)					
□ 해외정부	마견 申请人本国政府						
보이은 상기	'I 내용이 사실임	¦을 확인하며 첨부 시	서류와 함께	표준인	입학허.	가서를 신청힌	나다.
		示准入学许可书发行申请书					
			+	-II -*- OI	1 151	20	24
			신성서 /	예술일 !	甲请书	提交日期 20	01
			지원자 /	너명			(자필기재)
신청서 대리	제출자 대리인	연락처 代理人联系方式 :	:		합격제	자와의 관계 与台	合格者的关系:
申请书代理提到							

How to fill in Certificate of Admission

A. 개인정보			中 작성 填写下列空格	11) , HJ73%	1-40XIII.G4-5	OHITS ST.			
	个人信息								
성 명	한글 轉攻	τ							
姓名	영문 英文	<1>							
생년월일 홀 出生日期或外			<2>				사 진 (컬러		
국 적 国籍	B/LX*	8.04			_ 한국계	중국인 朝鮮族	彩色照片		
7 7 10/10	<u> </u>				→ 대만 호	→ 10 + 13 + 25 + 25 + 25 + 25 + 25 + 25 + 25 + 2	<4>		
여권번호 护	照号码				성 (性 別	□ 영(安)			
휴대폰번호 手机号码		<5>					•		
이메일 E-m.	iil	<6>	1)			2)			
	가족		성명			본인과의 관계			
	家人		휴대폰 번호	姓 名 휴대폰 번호			与本人的关系 집 전화 번호		
비상연락처 紧急联络处		-0>	手机号码 유학원 명칭			电话号码 전화번호			
	유호	<8> 사원 :机构	名称 당당자 성명			电话号码 이메일			
	87	-17 (14)	현당사 경영 负责老师			E-mail			
B. 입학정보	详细信息								
학위과정 #	位		학사 学士		수험번호 기	、学申请号码 < 9	>		
입학유형 시	学类别		신입학 新生						
			□ 인문과학계열	_ g	상학	ㅁ 소	프트웨어학		
			□ 사회과학계열	□ 의	상학	ㅁ콩	학계열		
전 공 合格	专业		□ 경영학		기예술학	_	축학(5년)		
			□ 글로벌경제학 □ 글로벌경영학		연과학계열 자전기·컴퓨터:	_	로벌바이오메디컬엔지니(포츠과학		
C. 학비조달	계획 설립	来源 ~1		2	10118H51	9-112 U S			
□ 본인부등	- N 1 20 40								
		정 韓国政府	之学金 (KGSP)						
□ 해외정부	파견 申	青人本国政府	2学金						
본인은 상	기 내용(이 사실임	을 확인하며 첨부 서	류와 함께	표준입학	허가서를 신청합	니다.		
本人确认上述	内容属实	在此提交标	他入学许可书发行申请书 。	人及学校要求 以及学校要求	的附件 , 请予	以发行标准入学许可	书。		
				나서시	제출일 申请	#\####################################	1		
				신앙시	세 돈 된 보네.	₱555文目期 20	1		
				지원자	서명	<11>	(자필기재)		
신청서 대리	HAT		락처 代理人联系方式 :		おり	· 주자와의 관계 특合	松爱 的学系:		
	네들시	1 -11-12 2	- コーリ I いま八駅木刀利		F. C.	121시의 전계 취급	indian.		

번호	주 의 사 항
<1>	Name in passport(including space)
<2>	Foreign Registration No. or Fill in your birth date YYYY-MM-DD
<3>	Chinese Korean / Korean Chinese / Korean Russian
<4>	Color Photo
<5>	Mobile phone no. in Korea (If not, please fill in the mobile no. in your country)
<6>	Email currently in use
<7>	Emergency contact person such as parents and relatives
<8>	Fill in the information of your agency if any
<9>	You can find it from the UWAY(online application) website.
<10>	Financial source for your tuition fee and living expense
<11>	Your signature (You can sign in any language)
<12>	Only applicable when you apply for it by your substitute

결핵검진	사진 (Photo)	
성명(Name)	성별(Sex)	3cm×4cm
출생일(Date of Birth)	□ M(남) □ F(여) 전화번호(Phone Number)	
여권번호(Passport Number)	한국 내 주소(Address in KOREA))
1. 검사일시/		
2. 검사 결과		
정상 □, 비활동성결핵 [□ , 활동성결핵 □,	
기타 🗆 :)	
3. 객담검사 결과		
(1) 객담도말검사 : 음성 □], 양성 🗌	
(2) 객담 Xpert MTB/RIF 검] 사	
- 음성 □, 감수성결핵	□, RIF내성결핵 □	
※ 결핵환자 : 흉부X선검사 결과 '활동 객담 Xpert MTB/RIF 검 중 하나라도 표시된 자	d사 결과 '감수성결핵' 및 'RIF내성결핵'	
위와 같이 검사하였습니다.		
	년 월 일	
0 0) O O 보건소장 (직인)	

How to register Kingo ID

Students can use SKKU's internet service(Kingo portal, GLS) after registering Kingo ID. When you register, you can have school email address (*ex. ID@skku.edu*) and receive school's notice through email. All school notice will be sent to this school email address before beginning of semester.

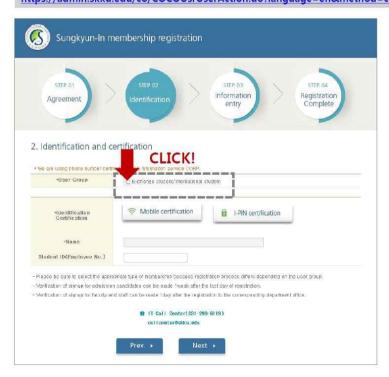
- Registration Period: After tuition payment
 - * Registered before tuition payment is deleted on January 1st, 2017 (Mon).
- LINK

https://admin.skku.edu/co/COCOUsrUserAction.do?language=en&method=checkIsUserMain&reqType=T

■ IT CALL CENTER: callcenter@skku.edu

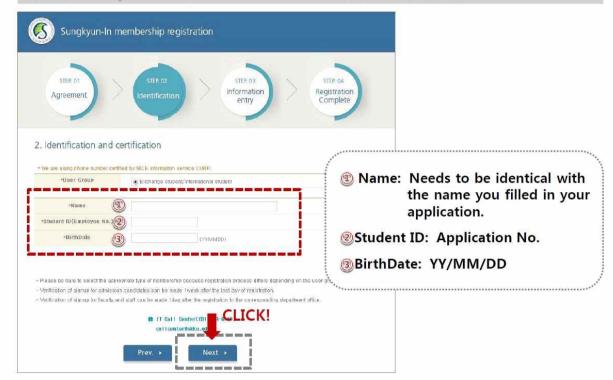
STEP 1

CLICK: https://admin.skku.edu/co/COCOUsrUserAction.do?language=en&method=checkIsUserMain&reqType=T

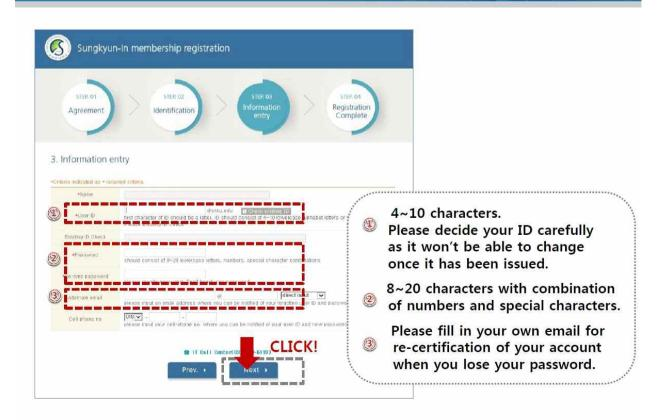


STEP 2

在点击 Exchange student/International student 后转换的画面中进行



STEP 3



TRANSPORTATION

A. Humanities and Social Sciences Campus (Seoul)

- 1 Take subway line No.4 and get off at Hyehwa station
 - by walk: Exit No.4 → Sungkyunkwan Univ.(15min)
 - by shuttle bus: Exit No.1 → shuttle bus(KRW 300) → Sungkyunkwan Univ.(5min)
- ② Take a bus line Jongno No.02 in front of Anguk station(Exit No.2) or Jonggak station(Exit No.2,3) → Sungkyunkwan Univ.(5~10min)
- 3 Take a bus to Changkyung Palace direction and get off at Myeongnyun-dong
 - Blue bus : 100, 102, 104, 106, 107, 108, 109, 140, 143, 150, 151, 160, 162, 171, 172, 272, 273, 301, 601, 710
 - Green Bus : 2112



B. Natural Science Campus (Suwon)

- ① Subway Seoul station (line No.1) → Sungkyunkwan Univ. station(50min)
 - Sadang station (line No.4) → Geumjeong station → Sungkyunkwan Univ.(35min)
- 2 Shuttle bus(with fee) X It stops running on weekend and holidays (Contact No.: 031-290-5466)
 - Sadang station(Line No.2 and 4): In front of Exit No. 9
- **3** Bus 62-1, 82-2, 39, 7790, 7800, 3003

